Overall Blocking Behavior Analysis on Banyan-based Optical Switching Networks Under Crosstalk Constraint

Chen Yu¹, Yasushi Inoguchi² and Susumu Horiguchi³

¹ School of Information Science, Japan Advanced Institute of Science and Technology, Japan

² Center for Information Science, Japan Advanced Institute of Science and Technology, Japan ³ School of Information Sciences, Tohoku University, Sendai, Japan

{yuchen, inoguchi}@jaist.ac.jp; susumu@ecei.tohoku.ac.jp

Abstract. Vertically stacked optical banyan (VSOB) is an attractive architecture for constructing banyan-based optical switches. Blocking analysis is an effective approach to studying network performance and finding a graceful compromise among hardware cost, blocking probability and crosstalk tolerance; however, little has been done on analyzing the blocking behavior of VSOB networks under crosstalk constraint. In this paper, we study the overall blocking behavior of a VSOB network under various degree of crosstalk, where an upper bound on the blocking probability of the network is developed. The upper bound depicts accurately the overall performance behavior of a VSOB network as verified by extensive simulation results and it agrees with the strictly nonblocking condition of the network. The derived upper bound is significant because it reveals the inherent relationship between blocking probability and network hardware cost, by which a desirable tradeoff can be made between them under various degree of crosstalk constraint. Also, the upper bound shows how crosstalk adds a new dimension to the theory of switching systems. In particular, our bound provides network developers an effective tool to estimate the maximum blocking probability of a VSOB network in which different routing algorithms can be applied with a guaranteed performance in terms of blocking probability and hardware cost. An important conclusion drawn from our work is that the hardware cost of VSOB networks can be reduced dramatically without introducing significantly high blocking probability considering the crosstalk.

Keywords: Optical switching networks, banyan networks, blocking probability, vertical stacking optical banyan, degree of crosstalk.

1 Introduction

Optical mesh networks are considered increasingly capacity-efficient and survivable for serving as network backbone for the next generation Internet. All-Optical switches serve as key network elements in such an environment by automatically steering network traffic at an ultra-high speed. The basic 2×2 switching element (SE) in optical switching networks is usually a directional coupler (DC) [9], [13]. A DC can

simultaneously switch optical flows with multiple wavelengths, and is one of the best candidates for serving as a SE for the future optical cross-connects (OXCs) to support Optical Burst Switching (OBS) and Optical Packet Switching (OPS).

Crosstalk is an intrinsic shortcoming of the DC. It is the effect of the undesirable coupling between the signals carried in the two waveguides of the coupler [9], [14]. When two optical signals meet at a DC, a small portion of the signal power will be directed to the unintended output channel. Crosstalk suppression becomes particularly important in networks, where a signal propagates through many nodes and accumulates crosstalk from different elements at each node from the system view. In order to obtain an approximate idea of the crosstalk requirements, suppose that a signal accumulates crosstalk from N sources, each with crosstalk level ε . This neglects the fact that some interfering channels may have higher powers than the desired channel. Networks are very likely to contain amplifiers and to be limited by signal-spontaneous beat noise. For example, if we have 10 interfering equal-power crosstalk elements, each producing intrachannel crosstalk, then we must have a crosstalk suppression of below 35dB in each element, in order to have an overall penalty of less than 1 dB [13]. Thus, crosstalk reduction is an important issue in designing the systems that are based on DC's. The crosstalk issue can be tackled at either the device level or the system level. The two methods complement each other. The focus of this paper is on the system-level approach. As shown by the analytical model, crosstalk adds a new dimension to the theory of building a nonblocking or a negligible blocking VSOB network.

Banyan networks [2], [6], [8], [10] are a class of attractive switching structures for constructing DC-based optical switches because they have a smaller and exact same number of SEs along any path between an input-output pair; therefore, an absolutely loss uniformity and smaller attenuation of optical signals are guaranteed. However, banyan networks are blocking networks, and a general approach to building banyan-based nonblocking optical switching networks is vertically stack the multiple copies of banyan [7], [12]. We use VSOB to denote the optical switching networks built on the vertical stacking of optical banyan networks. In this paper, we focus on the VSOB networks that are under various degree of crosstalk constraint c, where $0 < c \le \log N/2^*$ according to the real implementation.

Numerous results are available on the study of VSOB networks, such as [7], [11], [12], and their main focus has been on determining the minimum number of stacked copies (planes) required for a nonblocking VSOB network. These results indicate that the VSOB structure, although is attractive, usually requires either a high hardware cost or and a large network depth to achieve nonblockingness. Blocking behavior analysis of a network is an effective approach to studying network performance and finding desirable tradeoff between hardware costs and blocking probability. Some analytical models have been developed to understand the blocking behaviors of vertically stacked optical banyan networks under crosstalk-free constraint that do not meet the nonblocking condition (i.e., with fewer stacked copies than required by the nonblocking condition) [5], [15], [16]. To our best knowledge, however, no study has been reported for modeling and evaluating the performance behavior of VSOB networks under various degree of crosstalk constraint. Thus, this paper is committed

^{*} In this paper log means the logarithm to the base 2.

to analyzing blocking probability of a VSOB network by deriving its upper bound with respect to the number of planes in the network. The model can guide network designers to evaluate the overall blocking behavior of a VSOB network adopting different routing strategies, in which a graceful compromise can be initiated between the hardware cost and the blocking probability. The model can also show clearly how the crosstalk add a new dimension in building VSOB networks and guide us in making the design tradeoff among the degree of crosstalk, the hardware cost and the blocking probability.

2 Preliminaries

A typical $N \times N$ banyan network has log N stages and one unique path between any input-output pair. One basic technique for creating multiple paths between an input-output pair is the vertical stacking, where multiple banyan networks are vertically stacked, as illustrated in Fig.1.

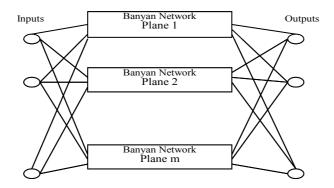


Fig.1. Illustration of the vertical stacked optical banyan network.

Due to their symmetry structures, all paths in a banyan networks have the same property in terms of blocking. We define the blocking probability to be the probability that a feasible connection request is blocked, where a feasible connection request is a connection request between an idle input port and an idle output port of the network. Without loss of generality, we chose the path between the first input and the first output (which is termed as the tagged path in the following context) for blocking analysis. All the SEs on the tagged path are called tagged SEs. The stages of SEs are numbered from left (stage 1) to right (stage log*N*). For the tagged path, an input intersecting set I_i associated with stage *i* is defined as the set of all inputs that intersect a tagged SE at stage *i*. Likewise, an output intersecting set O_i associated with stage *i* is the set of all outputs that intersect a tagged SE at stage log*N*-*i*+1.

When two light signals go through an SE simultaneously, crosstalk is generated at the SE. Such SE is referred to as a crosstalk SE (CSE). The degree of crosstalk of the

switching system is defined as the number of CSE's allowed along a path. The crosstalk generated at each CSE can be found in the data sheet from the manufacturer.

A restricted SE (RSE) is a 2×2 SE which carries only one light signal at a time. Although crosstalk at an RSE is very small, it may not be entirely zero. For example, when a light signal passes through an RSE, a small portion of the signal will leave at the other unintended output channel. This stray signal can arrive at the input of the next stage SE and generate some crosstalk. Since crosstalk generated by the stray signal is much smaller than the regular crosstalk, we will ignore it in our analysis [11]. Following the typical assumption as in [15], [16] on probabilistic analysis of multistage interconnection networks, we neglect the correlation among signals arriving at input and output ports in the network are independent. This assumption is justified by the fact that the correlation among signals at inputs and outputs, though exists for fixed communication patterns, and becomes negligible for arbitrary communication patterns in large size networks, which is the trend of future optical switching networks that can switch huge data at high speeds.

3 Upper Bound on Blocking Probability

For simplicity, we use VSOB(N,m,c) to denote an $N \times N$ VSOB network that has m stacked copies (planes) of an $N \times N$ banyan network allows c CSEs along the path, where $0 < c \le \log N/2$.

We take NBP(N,c) to denote the number of blocked planes in a VSOB(N,m,c) network under a "conservative " routing control strategy, in which all these connections that block a tagged path should fall within distinct planes to guarantee the nonblocking property. Here, we define plane as a blocked plane if all its tagged paths are blocked.

In this section, we first introduce the deterministic condition for the strictly nonblocking VSOB(N,m,c) that is obtained by finding the maximum value of NBP(N,c), then we develop the upper bound on blocking probability of a VSOB(N,m,c) network for the cases of even and odd numbers of stages, respectively.

3.1 Conditions for Strictly Nonblocking

Let the maximum value of NBP(N,c) be max{NBP(N,c)}, then a VSOB(N,m,c) is strictly nonblocking if $m \ge 1 + \max \{NBP(N,c)\}[11]$. Thus, we only need to evaluate max{NBP(N,c)} for determining the nonblocking condition. The maximum value of NBP(N,c) has been studied in [11]. Here, we study the maximum value of NBP(N,c)from a different perspective. The method can be used to prove Theorem 1. **Lemmas 1**: The maximum value of NBP(N,c) is $(3/2)\sqrt{N} + \lfloor \sqrt{N}/(c+1) \rfloor$, if $0 < c \le (1/2)\log N$ when c is even. When c is odd, the maximum value becomes $\sqrt{2N} + \lfloor \sqrt{2N}/(c+2) \rfloor$, if $0 < c \le (\log N-1)/2$.

Proof: As shown in Fig.2, for the case when $\log N$ is even, we further define input set I_{even} and output set O_{even} as:

 $I_{even} = \bigcup^{\frac{1}{2}\log N} I_i , \qquad O_{even} = \bigcup^{\frac{1}{2}\log N} O_i$

$$i = 1$$

$$i =$$

Fig.2. 64×64 banyan network.

Under the constraint of crosstalk c, the blocking behaviors on the tagged path consist of two parts: L(N) regardless c and C(N,c) regard c. The worst-case scenario of conflicts on the tagged path is when all inputs in set I_i are destined for the outputs in set $O_{(\log N-i+1)}$ and all outputs in set O_i are originated from the inputs in set $I_{(\log N-i+1)}$. Thus, the maximum number of conflicts with the tagged path is determined by both the connections from set I_{even} and the connections destined for set O_{even} which cause L(N) and C(N,c) separately.

Here, we focus on the maximum value of NBP(N,c) when $c\geq 1$. Let L(N) be the number of planes blocked by the connections from I_i $(1\leq i\leq (1/2)\log N-1)$ and/or destined for O_i $(1\leq i\leq (1/2)\log N-1)$. Then we have the max $\{L(N)\}=|I_1|+...+|I_{(1/2)\log N-1}\}$

 $||+|O_1|+\ldots+|O_{(1/2)\log N-1}|+(1/2)(|I_{(1/2)\log N}|+|O_{(1/2)\log N}|) = (3/2)\sqrt{N} , \text{ and } \max\{C(N,c)\} = \sqrt{N/(c+1)} [11]$

The proof for the case when log*N* is odd is the same as for the case when log*N* is even, after taking out all connections passing through the middle stage on the tagged path and considering them separately from the remaining log*N*-1 stages. The max $\{L(N)\}=|I_1|+...+|I_{(\log N\pm 1)/2}|+|O_1|+...+|O_{(\log N\pm 1)/2}|=\sqrt{2N}$, and max $\{C(N,c)\}=\left\lfloor\sqrt{2N}/(c+2)\right\rfloor$. [11] QED.

3.2 Upper Bound on Blocking Probability When logN is even

The upper bound for VSOB(N,m,0) network has been developed in [15]. In this paper, we focus on the VSOB(N,m,c) network when $c \ge 1$. We use Pr(A) to denote the probability that the event A happens and use $Pr^+(A)$ to denote the upper bound of Pr(A). Based on Lemma 1, the blocking probability $Pr^+(blocking)$ for a VSOB(N,m,c) network, where logN is even (please refer to Fig.2), is given by:

$$\Pr^{+}(blocking) = 1 - \sum_{d=0}^{\min\{(3/2)\sqrt{N} + \lfloor\sqrt{N}/(c+1)\rfloor_{m-1}\}} \Pr(NBP(N,c) = d)$$
(1)

Since the "conservative" routing control strategy, in which each set of these connections that block a tagged path falls within a distinct plane, has been used in determining NBP(N,c), the blocking probability of a connection request under any routing control strategy is then upper-bounded by the blocking probability given in (1).

Equation (1) indicates clearly that we only need to evaluate the probability Pr(NBP(N,c)=d) to get the upper bound on blocking probability. To calculate Pr(NBP(N,c)=d), we shall establish the following theorem.

Theorem 1: For a VSOB(*N*,*m*,*c*) network, the probability Pr(*NBP*(*N*,*c*)=*d*) is given by:

$$\Pr(NBP(N,c) = d) = \sum_{\substack{0 \le d_1 \le \min\{(3/2)\sqrt{N}, d\} \\ d_2 = d - d_1}} \Pr(L(N) = d_1) + \Pr(C(N,c) = d_2)$$

$$-\Pr(L(N) = d_1) \cdot \Pr(C(N,c) = d_2)$$
(2)

Proof: According to the definition of L(N) and C(N,c) in lemma1. The probability Pr(NBP(N,c)=d)=Pr(L(N)+C(N,c)=d) can be separated as the combination of two probabilities Pr(L(N)) and Pr(C(N,c)). Thus, we can easily get formula 2 as shown in theorem 1.

Theorem 1 shows clearly that the remain problems to get the upper bound on blocking probability are to calculate the probabilities $Pr(L(N)=d_1)$ and $Pr(C(N,c)=d_2)$ then we can get the probability of Pr(NBP(N,c)=d). About the probabilities $Pr(L(N)=d_1)$ and $Pr(C(N,c)=d_2)$, given the case there t_1 connections from input set I_{even} - $I_{(1/2)logN}$ and t_2 connections destined for O_{even} - $O_{(1/2)logN}$ following the L(N), among which there are k connections from I_{even} - $I_{(1/2)logN}$ and destined for O_{even} - $O_{(1/2)logN}$, we have the following lemma.

Lemma 2: For a VSOB(N,m,c) network, the probability $Pr(L(N)=d_1)$ is given by:

$$\Pr(L(N) = d_1) = \sum_{t_1=0}^{\min\{d_1, \frac{\sqrt{N}}{2} - 1\}} \sum_{t_2=0}^{\min\{d_1, \frac{\sqrt{N}}{2} - 1\}} \sum_{k=\max\{0, t_1+t_2-d_1\}}^{\min\{t_1, t_2\}} \frac{\Pr(t_1, k) \cdot \Pr(t_2, k)}{\Pr(k)}$$
(3)

Where

$$\Pr(k) = \left(\frac{\sqrt{N}}{2} - 1 \atop k\right) \cdot \alpha^{k} \cdot (1 - \alpha)^{\frac{\sqrt{N}}{2} - 1 - k}$$
(4)

$$\Pr(t_{1},k) = \sum_{\substack{L_{1}+\dots+L_{\frac{\log N}{2}-1}=k\\0\leq L_{i}\leq |I_{i}|,i=1,\dots,(\log N/2)-1 \ 0\leq T_{i}\leq |I_{i}|-L_{i},i=1,\dots,(\log N/2)-1}} \sum_{\substack{I_{1}+\dots+T_{\frac{\log N}{2}-1}=I_{1}-k\\1\\i=1}} \left(\sum_{i=1}^{l} \frac{|I_{i}|}{L_{i}}\right) \cdot \left(|I_{i}|-L_{i}\right) \cdot \alpha^{L_{i}} \cdot \beta_{i}^{T_{i}} \cdot (1-\alpha-\beta_{i})^{|I_{i}|-L_{i}-T_{i}}}\right)$$
(5)

$$\Pr(t_{2},k) = \sum_{\substack{L_{1}+\dots+L_{\log N-1} \\ 0 \le L_{i\leq}|O_{i}|, i=1,\dots, (\log N/2)-1}} \sum_{\substack{T_{1}+\dots+T_{\log N-1} \\ 2 \\ 0 \le L_{i\leq}|O_{i}|, i=1,\dots, (\log N/2)-1}} \left(\sum_{i=1}^{l} \frac{|O_{i}|}{L_{i}} \cdot \left(|O_{i}| - L_{i} \\ T_{i} \right) \cdot \alpha^{L_{i}} \cdot \beta_{i}^{T_{i}} \cdot (1 - \alpha - \beta_{i})^{|O_{i}| - L_{i} - T_{i}}} \right)$$
(6)

Here, $\alpha = r \cdot (\sqrt{N/2} - 1)/(N-1)$ is the probability that a connection from I_{even} - $I_{(1/2)\log N}$ blocks the tagged path and is destined for O_{even} - $O_{(1/2)\log N}$, and β_i is the probability that a connection from I_i but is not destined for O_{even} - $O_{(1/2)\log N}$.

Proof: Following the method of developing probabilistic model in [11], [15] (Omitted).

The evaluation of $Pr(C(N,c)=d_2)$ is summarized in the following lemma.

Lemma 3: For a VSOB(N,m,0) network, where log N is even, the probability $Pr(C(N,c)=d_2)$ is given by the following formula:

$$\Pr(C(N,c) = d_2) = \sum_{s_1=0}^{\min\left\{d_2, \frac{\sqrt{N}}{2} + \left\lfloor\frac{\sqrt{N}}{c+1}\right\rfloor\right\} \min\left\{d_2, \frac{\sqrt{N}}{2} + \left\lfloor\frac{\sqrt{N}}{c+1}\right\rfloor\right\}} \sum_{l=\max\{0, s_1+s_2-d_2\}}^{\min\left\{s_1, s_2\}} \frac{\Pr(s_1, l) \cdot \Pr(s_2, l)}{\Pr(l)}$$
(7)

Where

$$\Pr(l) = \left(\frac{\sqrt{N}}{2}\right) \cdot \alpha^{l} \cdot (1 - \alpha)^{\frac{\sqrt{N}}{2} - l}$$
(8)

$$\Pr(s_{1}, l) = \sum_{\substack{L_{\underline{\log}N} + L_{\underline{\log}N} + L_{\underline{\log}N} + T_{\underline{\log}N} + T_{\underline{\log}N}$$

$$\Pr(s_{2},l) = \sum_{\substack{L_{\log N} + L_{\log N} + \frac{1}{2} = l T_{\log N} + \frac{1}{2} = l T_{\log N} + \frac{1}{2} = l \\ \prod_{i=1}^{2} \log N + l \binom{|O_{i}|}{L_{i}} \cdot \binom{|O_{i}| - L_{i}}{T_{i}} \cdot \alpha^{L_{i}} \cdot \beta_{i}^{T_{i}} \cdot (1 - \alpha - \beta_{i})^{|O_{i}| - L_{i} - T_{i}}$$
(10)

Here, $\alpha = r \cdot (\sqrt{N}/2)/(N-1)$ is the probability that a connection from $I_{(1/2)\log N} \cup I_{(1/2)(\log N+1)}$ passing through the tagged SEs and is destined for $O_{(1/2)\log N} \cup O_{(1/2)(\log N+1)}$, and β_i is the probability that a connection from $I_{(1/2)\log N} \cup I_{(1/2)(\log N+1)}$ but is not destined for $O_{(1/2)\log N} \cup O_{(1/2)(\log N+1)}$. **Proof:** (Omitted). \Box

We can prove that the upper bound blocking probability derived above matches the strictly nonblocking condition of a VSOB network [11], as summarized in the following corollary.

Corollary 1: For a VSOB(*N*,*m*,*c*) network, where $\log N+x$ is even, the blocking probability $\Pr^+(blocking)$ given in (1) becomes 0 when $m>(3/2)\sqrt{N} + \lfloor \sqrt{N}/(c+1) \rfloor$ if $0 < c \le (1/2) \log N$.

3.3 Upper Bound on Blocking Probability When logN is odd

Based on Lemma 1, the blocking probability $Pr^+(blocking)$ for a VSOB(*N*,*m*,*c*) network, where log*N* is odd, is given by:

$$\Pr^{+}(blocking) = 1 - \sum_{d=0}^{\min\{\sqrt{2N} + \lfloor \sqrt{2N}/(c+2) \rfloor_{m-1}\}} \Pr(NBP(N,c) = d)$$
(11)

The probability Pr(NBP(N,x)=d) can also be evaluated based on the formula (3-10), in which the probability $Pr(L(N)=d_1)$ is as same as Lemma 2 and the evaluation of $Pr(C(N,c)=d_2)$ is summarized in the following lemma as Lemma 3.

Lemma 4: For a VSOB(N,m,0) network, where logN is odd, the probability Pr(NBP(N,0)=d) is given by the following formula:

$$\Pr(NBP(N,c) = d) = \sum_{\substack{0 \le d_1 \le \min\{(3/2)\sqrt{N}, d\}}} \Pr(L(N) = d_1) + \Pr(C(N,c) = d_2) \\ \Pr(d_2 = d - d_1) - \Pr(L(N) = d_1) \cdot \Pr(C(N,c) = d_2)$$

Proof: The Lemma can be also proved easily based on the model proposed in [15].

The following corollary indicates that, when log*N* is odd, the upper bound blocking probability we derived also matches the condition for a strictly nonblocking VSOB network [11].

Corollary 2: For a VSOB(*N*,*m*,*c*) network, where log*N* is odd, the blocking probability $Pr^+(blocking)$ given in (11) becomes 0 when $m > \sqrt{2N} + \lfloor \sqrt{2N}/(c+2) \rfloor$ if $0 < c \le (\log N - 1)/2$.

4 Experimental Results

Simulation has been conducted to verify our model on blocking probability (also denoted by *BP* thereafter) of a VSOB network. Our network simulator consists of the following two modules: the request pattern generator and the request router. The

request pattern generator randomly generates a set of connection request patterns for a VSOB network based on the occupancy probability r of an input/output port. To verify the upper bound on BP, the "conservative" routing strategy is used in the request router to route the connection requests of a connection pattern through the VSOB network. In the "conservative" routing strategy, we guarantee that all these requests that block a same tagged path will fall within distinct plans. In a VSOB(N,m,c) network, a plane is blocked if all its tagged paths are blocked. For a connection pattern, if no plane can satisfy the request of the tagged path using a routing strategy, the connection request pattern is recorded as a blocked connection pattern to the total number of connection patterns generated. During the simulation, a certain workload is maintained. The workload is measured by the network utilization, which is defined as the probability that an input (output) port is busy.

4.1 Degree of Crosstalk, Blocking Probability and Hardware Cost

Fig.4 illustrates the minimum number of planes estimated by our analytical model for negligible blocking probability (denoted by *BP* hereafter) under different degree of crosstalk constraint. For comparison, we also show in Fig.3 the minimum number of planes given by the condition of a strictly nonblocking VSOB network (c=0) implemented by our simulator.

The results in Fig.4 indicate that, for larger size networks, the hardware costs given by nonblocking condition are considerably higher than that given by the upper bound even for a high requirement of blocking probability. For a switching network with N=512, the minimum number of planes given by the nonblocking condition is 47, 41, 39, 37, 36 for c=0, 1, 2, 3 and 4 respectively, while the minimum number of planes given by the implementation are 31, 27, 23, 21, 19 for VSOB with BP <0.01%, so the $(47-31)/47\cong34\%$, $(41-27)/41\cong34\%$, $(39-23)/39\cong41\%$, $(37-21)/37\cong43\%$ and (36- $19)/36\cong47\%$ of the hardware can be reduced respectively while a very low blocking probability is guaranteed (*BP*<0.01%). It is interesting to note that by increasing the degree of crosstalk, the hardware cost will be more reduced when the same blocking probability constraint in the VSOB network. It is an efficient tool to find the relationship among hardware cost, blocking probability and degree of crosstalk.

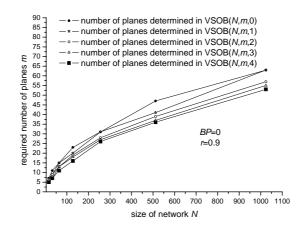


Fig.3. Minimum number of planes for strictly nonblocking VSOB networks

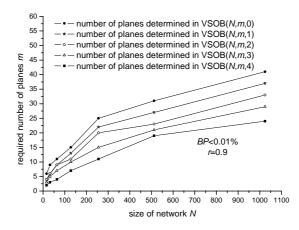


Fig.4. Minimum number of planes for negligible blocking VSOB networks

4.2 Blocking Probability Versus Degree of Crosstalk

We have also examined two network configurations, N=512 and N=1024, for upper bound implementation. For each configuration and r=0.75, the blocking probabilities were generated under c=1, 2, 3, 4. The corresponding results are summarized in Table 1. The comparison results in Table 1 show clearly that the blocking probability is in sense of crosstalk. And we should note that our upper bound follows closely with the conditions of strictly nonblocking VSOB networks as shown in lemma 1. For N=512, the upper-bound blocking probability goes to zero at m=47 when c=0; goes to zero at m=31 when c=1; goes to zero at m=39 when c=2; goes to zero at m=37 when c=3 and goes to zero at m=36 when c=4. For N=1024, the upper-bound blocking probability goes to zero at m=63 when c=0. The results in Table 1 also indicate clearly that it is possible for us to dramatically reduce the hardware cost (number of planes) by tolerating a predictable and negligible blocking probability by increasing the degree of crosstalk. So our bound can initiates a graceful tradeoff between hardware cost and overall blocking probability.

| m | <i>BP</i> (<i>r</i> =0.75 <i>N</i> =512/1024) | | | |
|----|--|-----------------|-----------------|-----------------|
| | <i>c</i> =1 | <i>c</i> =2 | <i>c</i> =3 | <i>c</i> =4 |
| 1 | 0.91949/0.96511 | 0.86818/0.96372 | 0.83512/0.92987 | 0.81375/0.91624 |
| 2 | 0.79915/0.92954 | 0.79197/0.91372 | 0.76228/0.89897 | 0.71953/0.86513 |
| 3 | 0.68799/0.89536 | 0.67316/0.87297 | 0.65537/0.81562 | 0.61462/0.78252 |
| 4 | 0.56308/0.81182 | 0.55117/0.79173 | 0.46531/0.77395 | 0.38752/0.71639 |
| 5 | 0.46889/0.77886 | 0.41892/0.72214 | 0.34973/0.68533 | 0.29542/0.61518 |
| 6 | 0.37765/0.63905 | 0.30593/0.59371 | 0.26184/0.45186 | 0.19837/0.29725 |
| 7 | 0.22063/0.54018 | 0.12063/0.48254 | 0.11597/0.30784 | 0.09896/0.16927 |
| 8 | 0.09251/0.27884 | 0.01747/0.11937 | 4E-5/0.09598 | 5E-6/0.00821 |
| 9 | 0.00283/0.09954 | 0.00184/0.01346 | 9E-7/4.95E-4 | 1E-9/3E-5 |
| 10 | 4.9E-4/0.00384 | 1.5E-4/3.1E-4 | 1E-10/2.1E-8 | 1E-10/1E-8 |
| 11 | 2E-5/7.4E-5 | 1.7E-7/6.9E-6 | 1E-10/1E-10 | 1E-10/1E-10 |
| 12 | 1E-10/2E-7 | 1E-10/8E-8 | 1E-10/1E-10 | 1E-10/1E-10 |
| 13 | 1E-10/2E-10 | 1E-10/1E-10 | 1E-10/1E-10 | 1E-10/1E-10 |
| 14 | 1E-10/1E-10 | 1E-10/1E-10 | 1E-10/1E-10 | 1E-10/1E-10 |
| 15 | 1E-10/1E-10 | 1E-10/1E-10 | 1E-10/1E-10 | 1E-10/1E-10 |

 Table 1.
 Blocking probability Versus Degree of crosstalk in 512×512 and 1024×1024 VSOB network

5 Conclusions

In this paper, we have developed an analytical model for evaluating the upper bound on blocking probability of VSOB networks that under various degree of crosstalk constraint. The derived bound, which agrees with the strictly nonblocking condition of a VSOB network, is proved to accurately depict the overall blocking behavior of the VSOB network by extensive simulation results. The model provides network developers with a guidance of quantitatively determining the impacts of allowing crosstalk and reduction in the number of planes on the overall blocking behavior of a VSOB network in which different routing strategies may be applied. The numerical results of our model can also show how the crosstalk adds a new dimension on the VSOB networks and the effecting of crosstalk on hardware cost and blocking probability.

This analytical model can further help network designers to find the optimal VSOB structure for building an optical switching network with a specified constraint on blocking probability. An important conclusion drawn from our work is that the hardware cost of a VSOB network can be reduced dramatically while a negligible small blocking probability and reality crosstalk are guaranteed. We expect that modeling method employed in this paper will help deriving the upper bound on blocking probabilities of other types of optical switching networks.

Acknowledgments This research is partly supported by the Grand-In-Aid of scienc research from Japan Society for the Promotion of Science (JSPS) and Strategic International Cooperative Program, Japan Science and Technology Agency (JST).

References

- C. Jacobaeus, "A Study on Congestion in Link Systems," Ericsson Technics, vol.51, no.3, 1950.
- C. Kruskal and M. Snir, "The Performance of Multistage Interconnection Networks for Multiprocessors," IEEE Trans. Commun., vol.COM-32, pp.1091-1098, Dec.1983.
- C. Y. Lee, "Analysis of Switching Networks," The Bell System Technical J., vol.34, no.6, pp.1287-1315, Nov.1955.
- 4. C. Yu, X. Jiang and S. Horiguchi, "Performance Modeling for Vertically Stacked Optical Banyan Networks with Extra Stage," International Journal of Computational Science and Engineering (IJCSE), Vol.2, No.1-2, pp.81-87, May 2006.
- C. Yu, X. Jiang, S. Horiguchi and M. Guo, "Overall Blocking Behavior Analysis of General Banyan-based Optical Switching Networks", IEEE Transactions on Parallel and Distributed Systems, Vol.17, No.9, pp.1037-1047, Sep. 2006
- F. Thomson Leighton, Introduction to Parallel Algorithms and Architectures: Arrays, Trees, Hypercubes, Morgan Kaufmann, 1992.
- G. Maier and A. Pattavina, "Design of Photonic Rearrangeable Networks with Zero First-Order Switching-Element-Crosstalk," IEEE Trans. Commun., vol.49, no.7, pp.1268-1279, July 2001.
- G. R. Goke and G. J. Lipovski, "Banyan Networks for Partitioning Multiprocessor Systems," Proc. 1st Annu. Symp. Comp. Arch., pp.21-28, 1973
- 9. H. S. Hinton, An Introduction to photonic Switching Fabrics. New York: Plenum, 1993.
- Patel, "Performance of Processor-memory Interconnections for Multiprocessors," IEEE Trans. Comput., vol.C-30, pp.771-780, Oct.1981.
- 11.M. M. Vaez and C. T. Lea, "Strictly Nonblocking Directional-Coupler-Based Switching Networks under Crosstalk Constraint," IEEE Trans. Commun., vol.48, no.2, pp.316-323, Feb.2000.

- 12.M. M. Vaez and C. T. Lea, "Wide-Sense Nonblocking Banyan-Type Switching Systems Based on Directional Couplers," IEEE J. Select. Areas Commun., vol.16, pp. 1327-1332, Sep.1998.
- 13. Rajiv Ramaswami and Kumar N. Sivarajan, Optical Networks. MORGAN KAUFMANN PUBLISHERS, ISBN: 1-55860-655-6.
- 14.V. R. Chinni et al., "Crosstalk in a Lossy Directional Coupler Switch," J. Lightwave Technol., vol.13, no.7, pp. 1530-1535, July 1995.
- 15.Xiaohong Jiang, H.Shen, M.Khandker and S.Horiguchi, "Blocking Behaviors of Crosstalkfree Optical Banyan Networks on Vertical Stacking ", IEEE/ACM Trans. Networking, Vol.11, no.6, pp.982-993, Dec.2003
- 16.Xiaohong Jiang, H.Shen, and S. Horiguchi," Blocking Probability of Vertically Stacked Optical Banyan Networks Under Random Routing," Proc. of GLOBECOM 2003, Dec.1-5, San Francisco, USA.